


Stainless Steel Braided Hose – 12", 24" and 36" lengths available **Fig. 92HS**



Material Specifications

1. Nut Brass C36000

2. Gasket Paper

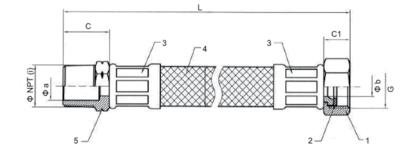
3. Connector Stainless Steel AISI304

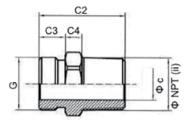
4. Flexible Hose/Inner Pipe Stainless Steel/EPDM, AISI304/EPDM

5. Screw Brass C36000

Features

- Lower risk of leakage
- Fewer field installation joints
- Less installation time and cost
- Fire retardant stainless steel







PROJECT INFORMATION	APPROVAL STAMP
Project:	Approved
Address:	Approved as noted
Contractor:	Not approved
Engineer:	Remarks:
Submittal Date:	
Notes 1:	
Notes 2:	



Stainless Steel Braided Hose – 12", 24" and 36" lengths available **Fig. 92HS**

Hose Size	øNPT(i)	øNPT(ii)	øa	øb	ØC	C	C1	C2	C3	C4	G	L	Approx. Wt. Each
ln./mm	In./mm	In./mm	In./mm	In./mm	In./mm	In./mm	ln./mm	In./mm	In./mm	In./mm	In./mm	In./mm	Lbs./Kg
1/2	1/2	1/2	0.55	0.37	0.49	0.91	0.51	1.34	0.41	0.26	1/2	24/36	.08/1.1
15	15	15	14.0	9.4	12.4	23.1	13.0	34.0	10.4	6.6	15	610/914	0.36/0.50
3/4	3/4	3/4	0.79	0.59	0.69	0.93	0.55	0.46	0.47	0.28	3/4	24/36	1.2/2.0
20	20	20	20.1	15.0	17.5	14.0	14.0	11.7	11.9	7.1	20	610/914	0.54/0.91
1	1	1	0.94	0.75	0.81	1.1	0.61	0.75	0.57	0.31	1	24/36	1.7/2.8
25	25	25	23.9	19.1	20.6	15.5	15.5	19.1	14.5	7.9	25	610/914	0.77/1.27
11/4	11⁄4	1¼	1.17	0.94	1.00	1.12	0.71	1.85	0.58	0.35	11⁄4	24/36	3.4/3.7
32	32	32	29.8	23.8	25.4	28.4	18.5	47.2	14.8	9.0	32	610/914	1.52/1.66
11/2	11/2	11/2	1.41	1.25	_	1.18	0.75	_	-	-	11/2	12	2.0
40	40	40	36.0	31.8	_	30.0	19.0	_	-	_	40	305	0.89
2	2	2	2.09	2.09	_	2.08	2.08	-	-	-	2	12	2.3
50	50	50	53.1	53.1	-	52.8	52.8	_	_	_	50	305	1.02

Note:

 $1\!\!\!/_2$ " and 2" sizes are not available with swivel connection.

For additional information on Gruvlok bag and tag coil kit service, contact an ASC Engineered Solutions Representative.



asc-es.com

Building connections that last